



KAYAKS WITH A SENSE OF PURPOSE riotkayaks.com

WELCOME TO THE WORLD OF RIOT KAYAKS

We believe kayaks are a great way to get in touch and stay in touch with the outdoors.

With Riot kayaks you can This year we are also launching experience the world from different perspective; be it a quiet ride, a day on the water, a long trip, or conquering a bigger river and everything that lies in between.

We also believe that the equipment you use matters because these precious moments should be enjoyed with a craft that doesn't compromise on quality, gear, or safety. That is why, in virtually all the enjoy! products we offer at any price point, you will find that our boats are better designed and better equipped.

an extensive line of thermoformed kayaks for people that are looking for lighter, faster, and, let's face it, nicer boats. We will also seek to connect better with our customers via online tools and our website so that we can ensure people are getting the most out of our products and by extension their experience.

With that in mind, get out there and

The Riot Team



filling with water.

WITH RIOT, SAFETY COMES FIRST

Today's economy has put a lot of pressure on manufacturers to cut costs wherever they can so that they can reach a certain price point; due to this we feel some boats are lacking certain features that can make an enormous difference if you are in a difficult situation. While it is true that in the end the customer is always right, we feel

that you should be informed about these security features, most of which you will find on all of our models. Please also note that while these features are the ones you can expect from a guality kayak, there are a series of other security measures that need to be followed in order to ensure your safety.



SEALED BULKHEAD

The sealed storage bulkhead allows the kayak to float horizontally on the surface of the water, rather than the stern



SECURITY BAR

kayak. Whether you're grabbing while you get back in. a bite to eat or just need to leave your kayak on top of your vehicle. it's important to consider that it only takes a thief about 30 seconds to steal your boat. A safe lock goes a long way in making sure you still have a kayak for your next adventure.



SAFETY STRAPS

Our security bar is simply the The safety straps will secure the strongest, easiest and most effective paddle shaft if needed for a paddle theft deterrent available for your | float rescue. This stabilizes the kayak

REFLECTIVE LIFELINES

Synonymous with safety and visibility. The retro-reflective quality makes this lifeline very visible at night so people can see you while you're on the water, resulting in less accidents.



CONSTRUCTION





ROTOMOLDED POLYETHYLENE CONSTRUCTION

Using the best grade of rotomolding polyethylene, our Cross-Max process combines by-design reinforcement to the natural mechanical qualities of HDPE to provide the right equation of stiffness, weight, durability and quality of finish.

THERMOFORMED TECHNOLOGY

Cross-Light construction is the perfect combination of the advantages of rotomolded and composite boats. It creates a boat that is up to 25% lighter, stiffer, faster, and let's face it, looks better that a comparable rotomolded boat while being significantly tougher and more affordable than a comparable composite boat. With Cross-Light you get it all: lightweight, beautiful, tough, and durable.



CUSTOM FIT SEATING SYSTEM

Want a little more arch on your backrest? No problem. More curves for your bottom or a snugger fit on the sides?

SURE. RIOT'S CUSTOM FIT OUTFITTING DOES IT ALL...



Our new seating system not only has all the adjustments offered by top-of-the-line seats – like height and position adjustment for the backrest as well as leg lifters so you can position your seat for your body – it's also made so that you can customize key parts of your seat to your individual body, allowing you and your boat to become one.

A large part of the seat is moulded into the boat so that it doesn't move from side to side and actually helps to reinforce the boat structurally, and the backrest is reinforced with a torsion bar that ensures your back is properly supported without being forced to bend under pressure.



CUSTOM FIT

FEATURES

CONTOUR FIT SEATING SYSTEM

Our molded-in seating system welcomes you with a cushy, compression-molded seat pad and our proven conforming touring backrest, both covered with the best U-V treated, abrasion-resistant fabric. Set the backrest at the perfect height for you and then one cam buckle conveniently located in front of the

seat will allow you to find your preferred back angle: simply pull on the strap and the backrest wraps around your back for more support. Or press the cam buckle tab for a more laid back approach to this afternoon on the lake.

CUSTOM FIT SEATING SYSTEM

Our custom seating system not only has all the adjustments offered by top-of-the-line seats – like height and position adjustment for the backrest as well as leg lifters so you can position your seat for your body – it's also made so that you can customize key parts of your seat to your individual body, allowing you and your boat to become one.



PILOT RUDDER

Made from glass-reinforced plastic, the pilot rudder is light and strong with a profiled blade. Of course we retained the low-windage openwork design, the vibration-dampening rubberized V-block and the oval pulleys that made our Pilot rudder system well known for its smoothness of action.



DECKPLATE (4" AND 10")

I.LIOT

Our deck plate designs provide access without the use of tools. They are molded with the highest ABS standards using top quality UV stabilizers and antioxidants. The 4-inch is made with a single start, nonjamming, extra strong, self-cleaning buttress thread. The 10-inch features 2 locking handles which make opening and closing easy.



ADJUSTABLE ROD HOLDER

This mounted holder rotates 360° and adjusts vertically for precise placement. Standard rod holder has a rear saddle that accepts all types of rod and reel combinations. A large, smooth swivellocking ring prevents rod loss, and the vertical swivel movement allows easy rod positioning.



DUAL DENSITY HATCH COVER

A snap to remove and to put back on, the dual density hatch cover provides a sleek and sure way to seal your kayak's compartments. It is permanently attached to the kayak through a bungee cord, and is made of soft rubber molded around a stiff central insert so water pressure can't flex it in. Note: all specified hatch dimensions are those of the true opening.



TRACKRITE - SKEG

Our spring-loaded polycarbonate skeg is attached to our kayaks by an injection axis support that as the double-purpose of guiding the skeg and making the fastening completely watertight. The ratchet slider allows you to choose from 10 positions so you can fine-tune the skeg's exposed area for better control.



1000

SIT-ON-TOP SEAT

With four attachment points, mounted on independently adjustable straps, our comfortable sit-on-top high back and seat combo lets you customize your position to perfection in just a minute, and stays put whatever the conditions.



FLUSHMOUNT ROD HOLDER

The Flush-Mount Rod Holder adds a unique dimension to the sport of kayaking. It provides a convenient and functional place to rest a fishing rod while fishing, paddling, or trolling. The low profile makes loading, transporting, and storing your kayak easier. The design accepts many rod styles, and will certainly make fishing more fun.



CHOOSING A KAYAK THAT FITS YOUR ADVENTURE:

\$ \$	RECREATIONAL Made for all types of kayakers; recreational kayaks make paddling effortless and exciting. Its roomy cockpits provide a good stability and will let you stretch out and enjoy the sun.	8-9
	DAY TOURING LV and HV Created for paddlers who want to extend their time on the water and focus on the expedition.	10-13
	TOURING SINGLE and TANDEM- SEA Built for paddlers of all skills who are looking for speed and comfort. Also provide more storage for your belongings.	14-15
	BOAT SPECIFICATIONS	16-17
9	SIT-ON-TOP Accessible to all, a stable and capable platform; the perfect base for your aquatic adventures.	18-19
	FISHING Equipped to facilitate fishing trips with multiple rod holders and compartments to store your gear.	20-21
	WHITEWATER Thoughtfully designed for Playboating, River running, Creeking and Surfing.	22-28

RECREATIONAL





QUEST 10 HV

MAIN FEATURES

Our molded-in seating system welcomes you with a cushy, compression-molded seat pad and our proven conforming touring backrest, both covered with the

best U-V treated, abrasion-resistant fabric. Set the backrest at the perfect height for you and then one cam buckle conveniently located in front of the seat will allow you to find your preferred back angle: simply pull on the strap and the backrest wraps around your back for more support. Or press the cam buckle tab for a more laid back approach to this afternoon on the lake.

FLUSH MOUNT ROD HOLDER

The Flush-Mount Rod Holder adds a unique dimension to the sport of kayaking. It provides a convenient and functional place to rest a fishing rod while fishing, paddling, or trolling. The



low profile makes loading, transporting, and storing your kayak easier. The design accepts many rod styles, and will certainly make fishing more fun.

A snap to remove and to put back on, the dual density hatch cover provides a sleek and sure way to seal your kayak's compartments. It is permanently attached to the kayak through a bungee

cord, and is made of soft rubber molded around a stiff central insert so water pressure can't flex it in. Note: all specified hatch dimensions are those of the true opening.

easy to load onto a vehicle.

Product

QUEST 9.5

QUEST 10

QUEST 10 HV


RECREATIONAL

With their wide and stable hulls and roomy cockpits, any model from the Quest series is the right choice for an exciting afternoon on the lake.Their short length keeps them manoeuvrable and makes them

QUEST 9.5

Features:

- > Contour fit seating system
- > Quick-lock adjustable footbraces > Rear bulkhead
- > Foredeck
- shockcord storage > Drainplug
- > 2 Rubber handles
- > Dual-density hatch cover
- > Flushmount rod holder
- Security bar
- > Gear net



Features:

- Contour fit seating system
- > Quick-lock adjustable footbraces
- > Rear bulkhead
- > Foredeck shockcord storage
- > Drainplug
- > 2 Rubber handles
- > 10" diameter sealed deckplate
- > Flushmount rod holder
- Security bar



Hot





Features:

- > Contour fit seating system
- > Quick-lock adjustable footbraces
- > Rear bulkhead
- > Foredeck shockcord storage
- > Drainplug
- > 2 Touring handles
- > Dual-density hatch cover
- > Flushmount rod holder
- > 2 Bottle Holder
- > 4" Deckplate
- > Paddle hook
- Security bar
- > Gear net



0

Colors

Length	Width	Depth	Weight	Cockpit Dims	Hatch	Max Displ.
9'6" - 290 cm	29" - 71 cm	14.5" - 37 cm	41.9 lbs - 19 kg	40" x 21' 102 x 56 cm	15.75" x 8.13" 40 x 21 cm	300 lbs - 136 kg
10'- 305 cm	28" - 71 cm	13" - 33 cm	46.5 lbs - 21.1 kg	40" x 21" 102 x 56 cm	10" - 25 cm	325 lbs - 148 kg
10'- 305 cm	30"- 76 cm	14" - 36 cm	51.6 lbs - 23.4 kg	39" x 19.5" 99 x 50 cm	15.75" x 8.13" 40 x 21 cm	350 lbs - 159 kg

DAY TOURING LV





MAIN FEATURES

Our custom seating system not only has all the adjustments offered by top-ofthe-line seats - like height and position adjustment for the backrest as well

as leg lifters so you can position your seat for your body it's also made so that you can customize key parts of your seat to your individual body, allowing you and your boat to become one.

DAY TOURING LV

generous storage space.

TRACKRITE- SKEG

Our spring-loaded polycarbonate skeg is attached to our kayaks by an injection axis support that as the double-purpose of guiding the skeg and making the



-

fastening completely watertight. The ratchet slider allows you to choose from 10 positions so you can fine-tune the skeg's exposed area for better control.

LUSH MOUNT ROD HOLDER

The Flush-Mount Rod Holder adds a unique dimension to the sport of kayaking. It provides a convenient and functional place to rest a fishing rod

while fishing, paddling, or trolling. The low profile makes loading, transporting, and storing your kayak easier. The design accepts many rod styles, and will certainly make fishing more fun.



Product

EDGE 11

EDGE 13

EDGE 14.5

The Edge series combines efficiency, stability and agility to create the perfect day touring kayak for paddlers looking for better performance and

EDGE 11

Features:

- Custom fit seating system
- Integrated thighbraces
- > Quick-lock adjustable Footbraces
- > Retractable skeq
- > Bulkhead-sealed rear compartment
- > Foredeck shockcord storage with paddle hook
- Safety straps
- > Drainplug
- > 2 Rubber handles
- > Dual-density hatch covers
- > Flushmount rod holder
- Security bar
- > Gear net
- Front floatation bag





Features:

- > Custom fit seating system
- Integrated thighbraces
- > Quick-lock adjustable Footbraces
- > Retractable skeg
- > Bulkhead-sealed front and rear compartments
- Foredeck shockcord storage with paddle hook
- Safety straps
- > Drainplug
- > 2 Rubber handles
- > Dual-density hatch covers
- > Flushmount rod holder
- Security bar
- > Gear net
- > Reflective lifelines





> Reflective lifelines

EDGE 14.5

> Advanced Contour

Adjustable sliding

Integrated thighbraces

> Pilot Rudder System

> Bulkhead-sealed front

> Foredeck shockcord

storage with paddle

Features:

Fit Outfitting

Footbraces

hook

Safety straps

> 2 Rubber handles

> Dual-density hatch

> Drainplug

covers

Security bar



Colors Length Width Depth Weight Cockpit Dims Hatch Max Displ. 11' - 335cm 27" – 69 cm 12.5" – 32 cm 56.2 lbs – 25.5 kg 36.5" x 19.5" 15.75" x 8.13" 275 lbs – 125 kg cross-lite: 36.8 lbs - 16.7 kg 93 x 50 cm 40 x 21 cm 13' – 396 cm 25" – 64 cm 12" – 31 cm 58.4 lbs – 26.5 kg 36.5" x 19.5" 15.75" x 8.13" 300 lbs – 136 kg cross-lite: 41.2 lbs - 18.7 kg 93 x 50 cm 40 x 21 cm 14.'6" – 442 cm 22.5" – 57 cm 12" – 31 cm 61.7 lbs – 28 ka 36.5" x 19.5" 15.75" x 8.13" 325 lbs – 147 ka cross-lite: 41.4 lbs - 18.8 kg 93 x 50 cm 40 x 21 cm



DAY TOURING HV





MAIN FEATURES

Our custom seating system not only has all the adjustments offered by top-ofthe-line seats - like height and position adjustment for the backrest as well

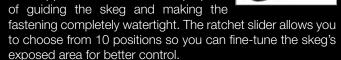
as leg lifters so you can position your seat for your body it's also made so that you can customize key parts of your seat to your individual body, allowing you and your boat to become one.

DAY TOURING HV

The Enduro series is suitable for casual or serious paddlers who are looking for more load capacity and extra roomy cockpits with superb tracking and exceptional stability. They're perfect for a day on the water.

TRACKRITE- SKEG

Our spring-loaded polycarbonate skeg is attached to our kayaks by an injection axis support that as the double-purpose of guiding the skeg and making the



LUSH MOUNT ROD HOLDER

The Flush-Mount Rod Holder adds a unique dimension to the sport of kayaking. It provides a convenient and functional place to rest a fishing rod

while fishing, paddling, or trolling. The low profile makes loading, transporting, and storing your kayak easier. The design accepts many rod styles, and will certainly make fishing more fun.



-

Product

ENDURO 12

ENDURO 13

ENDURO 14

ENDURO 12

Features:

- > Custom fit seating system
- > Impulse thighbraces
- > Quick-lock adjustable footbraces
- > Retractable skeq
- > Bulkhead-sealed front and rear compartments
- > Foredeck shockcord storage with paddle hook
- > Drainplug
- > 2 Rubber handles
- > Dual-density hatch covers
- > Flushmount rod holder
- Security bar
- > Gear net



> Foredeck shockcord storage with paddle hook

ENDURO 13

Features:

> Custom fit

footbraces

seating system

> Retractable skeg

Impulse thighbraces

> Quick-lock adjustable

- > Drainplug
- > 2 Rubber handles
- > Dual-density hatch covers
- > Flushmount rod holder
- Security bar
- > Gear net



- > Bulkhead-sealed front and rear compartments
- > Foredeck shockcord storage with paddle hook
- > Drainplug
- > 2 Rubber handles
- > Dual-density hatch covers
- Security bar
- > Gear net

Rotomolded Polvethyler Construction



Length	Width	Depth	Weight	Cockpit Dims	Hatch	Max Displ.
12' – 366 cm	28" – 71 cm	13" – 33 cm	44.1 lbs - 20 kg	38" x 20" 97 x 51 cm	15.75" x 8.13" 40 x 21 cm	350 lbs – 159 kg
13' – 396 cm	26" – 66 cm	12.5" – 32 cm	58.4 lbs - 26.5 kg	38" x 20" 97 x 51 cm	15.75" x 8.13" 40 x 21 cm	300 lbs – 136 kg
14' – 427 cm	24" – 61 cm	12.5" – 32 cm	57.3 lbs - 26 kg	38" x 20" 97 x 51 cm	15.75" x 8.13" 40 x 21 cm	325 lbs – 148 kg



TOURING SINGLE & TANDEM SEA





MAIN FEATURES

Our LCG (Low Center of Gravity) thermoformed seat base is equipped with the back angle adjustment made through our whitewater proven ratchet

system for more convenience and precision of setting. Fully adjustable touring hip pads complete the package so you're taken care of on all sides.

TOURING SINGLE & TANDEM - SEA

Sea kayaks are ideal for paddlers who love to go exploring in all types of water conditions. They are stable, fast and agile, with plenty of storage for your belongings that you might need on your adventure.

PILOT RUDDER

Made from glass-reinforced plastic, the pilot rudder is light and strong with a profiled blade. Of course we retained the low-windage openwork design,

the vibration-dampening rubberized V-block and the oval pulleys that made our Pilot rudder system well known for its smoothness of action.

TRACKRITE- SKEG

Our spring-loaded polycarbonate skeg is attached to our kayaks by an injection axis support that as the double-purpose of guiding the skeg and making the

fastening completely watertight. The ratchet slider allows you to choose from 10 positions so you can fine-tune the skeg's exposed area for better control.



EVASION 15.5

BRITTANY 16.5

POLARITY 16.5

BRITTANY 16.5

EVASION 15.5

Features:

- > Advanced Contour Fit Outfitting
- > Impulse thighbraces
- › Ajustable sliding footbraces
- > Pilot rudder system
- > Bulkhead-sealed front and rear compartments
- > Foredeck shockcord storage with paddle hook
- > 2 Rubber handles
- Thermolite hatch covers
- Safety straps
- Security bar
- > Reflective lifeline



BRITTANY 16.5

Features:

- > High-Performance Contour Fit Outfitting with a floating backrest
- Suregrip thighbraces
- > Quick-lock adjustable Footbraces
- > Retractable skeg
- > Pilot rudder system
- > 1 Front and 2 rear compartments with bulkhead
- > Foredeck shockcord storage with paddle hook
- > 2 Touring handles
- > Dual-density hatch covers + day hatch cover
- Safety straps
- Security bar
- > Gear net
- > Reflective lifeline









- > Advanced Contour Fit Outfitting
- Impulse thighbraces
- > Quick-lock footbraces (front) and Ajustable sliding footbraces (rear)
- > Pilot rudder system
- > Bulkhead-sealed front and rear compartments
- > Fore and mid-deck shockcord storage
- > 2 Rubber handles
- > Thermolite hatch covers
- > Reflective lifeline



Length	Width	Depth	Weight	Cockpit Dims	Hatch	Day Hatch	Max Displ.	Colors
15'6" – 472 cm	24" – 61 cm	12.5" – 32 cm		32" x 17.5" 81 x 45 cm	15.5" x 9.5" 39 x 24 cm 21.75" x 12.75" 55 x 32 cm	N/A	325 lbs – 148 kg	
16'6" – 503 cm	21.75" – 55 cm	12.5" – 32 cm	65.3 lbs - 29.6 kg cross-lite: 44.1 lbs - 20 kg	31.5" x 18.75" 80 x 48 cm	15.75" x 8.13" 40 x 21 cm	5.5" diameter 14 cm	350 lbs – 159 kg	
16'6" – 503 cm	26" – 66 cm	14" – 36 cm	3	32" x 19" 81 x 48 cm	15.5" x 9.5" 39 x 24 cm 21.75" x 12.75" 55 x 32 cm	N/A	550 lbs – 250 kg	15

RIOT KAYAKS	Kayak Features Custom Fit Seating System Contour Fit Seating System Advanced Contour Fit Outfitting High Performance Contour Fit Outfitting Sit-on-top High Back Outfitting Molded-in Seats	Unity Seating System Surfing Powerseat Powerseat compatible Floating backrest Intergrated thighbraces	Impluse thighbraces Suregrip thighbraces Quick-lock adjustable footbraces Adjustable sliding footbraces	Molded-in footrest Adjustable creek footbrace Retractable skeg Pilot Rudder System	Bulkhead-sealed front compartment Bulkhead-sealed rear compartment 4" deckplate	10" deckplate Dual-desity hatch cover Front Hatch with Dual-density hatch cover Thermolite hatch covers	Foredeck shockcord storage Rear deck shockcord storage Safety straps	Drainplug	Rubber handles Touring handles Front and rear carry handles Bow, Central and Stern gear straps Flushmount rod holder Adjustable rod holders Anchor trollev System	Front floatation bags Front & rear Floatation bags Molded-in cup holder	Intergrated console with a molded-in cup holder Lateral paddle holders	Security bars Gear net Reflactive lines	Paddle hook Accessory D-ring	Soupper plugs Padded Knee pockets Rubber grab loop Tubular webbing grab loops Easy-to-shape foam foot blocks	BOAT Specification Length (feet)	Width (inches)	Depth (inches) Mozar (neo)	weighn (ucs) Cookpit Width (inches)	Cockpit Length (inches)	Maximum Displacement (Ibs)	No. Of Paddles
QUEST 9.5	\checkmark		✓			✓		✓ ² 2	2			 ✓ ✓ 			9.6	29	14.5 41	.9 40	21	300	1
QUEST 10			✓			✓		✓ 2	2			✓			10	28	13 46	6.5 40	21	325	1
QUEST 10HV	✓		✓		✓	✓		✓ 2	2	✓	✓	✓ ✓	✓		10	30	14 51	.6 39	19.5	350	1
EDGE 11 Skeg	✓	✓	✓	✓	✓	✓	✓	✓	2	✓					11	27	12.5 56	5.2 36.5	19.5	275	1
EDGE 13 Skeg	✓	✓	✓	✓	✓ ✓	✓	✓	✓	2						13	25	12 58	3.4 36.5	19.5	300	1
EDGE 14.5 Rudder	✓	✓	✓	✓	✓ ✓	✓	✓	✓	2						14.6	22.5	12 61	.7 36.5	19.5	325	1
ENDURO 12 Skeg	✓		✓ ✓	✓	✓ ✓	✓	✓	✓ 2	2			 ✓ ✓ 			12	28	13 44	.1 38	20	350	1
ENDURO 13 Skeg	✓		✓ ✓	✓	 ✓ ✓ 	✓	✓	✓	2			 ✓ ✓ 			13	26	12.5 58	3.4 38	20	300	1
ENDURO 14 Skeg	✓		✓ ✓	✓	✓ ✓	✓	✓	✓ 2	2			 ✓ ✓ 			14	24	12.5 57	.3 38	20	325	1
ESCAPE 9	✓			✓				✓ 3	3	· · ·	·			✓	9	29	- 43	3.2 -	-	250	1
ESCAPE 12 Rudder	✓ ✓		✓	✓	2	✓	✓	✓ 2	2		✓		✓	✓	12	30	- 68	3.3 -	-	300	1
ESCAPE 12 ANGLER Rudder	✓		✓	✓	2	✓	\checkmark	✓ 2	2 4 1		✓		✓	✓	12	30	- 68	3.3 -	-	300	1
EDGE 11 ANGLER Skeg	✓	✓ ✓	✓	✓		✓	\checkmark	✓	2 ✓			✓ ✓			11	27	12.5 55	5.1 36.5	15.75	275	1
ENDURO 12 ANGLER Skeg	✓	✓	✓	✓		✓	\checkmark	✓	2 🗸			✓✓			12	28	13 58	3.9 38	20	350	1
EVASION 15.5 Rudder			✓	✓	✓✓		✓	2	2			✓ ✓	 ✓ 		15.6	24	12.5 59	9.5 32	17.5	325	1
BRITTANY 16.5 Skeg/Rudder				✓ ✓	✓✓	✓	✓		2			✓ ✓	 ✓ 		16.6	21.75	12.5 65	5.3 31.5	18.75	350	1
POLARITY 16.5 Rudder			✓ ✓ ✓	✓			✓	2	2			✓	✓		16.6	26	14 92	.2 32	19	550	2
BOOGIE 50		✓						✓						✓ 2 ✓	7.9	24.7	- 36	6.4 32	17	200	1
ASTRO 54		✓ ✓ ✓	✓					✓				✓		2	6.2	25	- 38	3.6 33	18	180	1
ASTRO 58		✓ ✓ ✓	✓					✓				✓		2	6.4	26	- 4C).8 33	18.5	230	1
THUNDER 65		✓ ✓ ✓	✓	✓				✓		✓		✓		4	7.8	25.5	- 49	9.2 34	18.5	180	1
THUNDER 76		✓ ✓ ✓	✓	✓				✓		✓		✓		4	8	26		.4 34			
MAGNUM 72		✓ ✓ ✓	✓	✓				✓		✓					7.11	26		9.4 34			
MAGNUM 80			✓	✓				✓		✓					8.4	26.5	- 51	.6 34	20	230	
16																					17

SIT-ON-TOP





MAIN FEATURES

With four attachment points, mounted on independently adjustable straps, our comfortable sit-on-top high back and seat combo lets you customize your

position to perfection in just a minute, and stays put whatever the conditions.



SIT-ON-TOP

At home on the lake or on the coastline, the open design allows the easiest of entries and exits to accommodate paddlers of any size or age. Superior stability, easy to carry, and fun to use.

PILOT RUDDER



Made from glass-reinforced plastic, the pilot rudder is light and strong with a profiled blade. Of course we retained the low-windage openwork design,

the vibration-dampening rubberized V-block and the oval pulleys that made our Pilot rudder system well known for its smoothness of action.

The Flush-Mount Rod Holder adds a unique dimension to the sport of kayaking. It provides a convenient and functional place to rest a fishing rod

while fishing, paddling, or trolling. The low profile makes loading, transporting, and storing your kayak easier. The design accepts many rod styles, and will certainly make fishing more fun.



Product

ESCAPE 9

ESCAPE 12



ESCAPE 9

Features:

- > Sit-On-Top High back outfitting
- > Molded-in footrests
- > Molded in cup holder
- > 4" deckplate
- > Rear deck Shockcord storage
- > 3 rubber handles
- > 1 molded-in, anti-theft handle
- > Drainplug
- Scupper plugs





ESCAPE 12

Features:

- > Sit-On-Top High back outfitting
- Adjustable sliding Footbraces
- > Pilot Rudder System
- > Front Hatch with Dual-Density Hatch cover
- Integrated console with a molded-in cup holder
- > 2 x 4" deck plate
- > Paddle hook
- > 2 Flushmount rod holder
- > Rear deck Shockcord storage
- > 2 rubber handles
- > Drainplug
- Scupper plugs





Cockpit Dims Hatch Weight Deckplate Max Displ. Colors Width Lenath Depth 43.2 lbs - 19.6 kg 9' – 274 cm N/A N/A 4" diameter 250 lbs – 113 kg 29" – 74 cm N/A 10 cm dia. 68.3 lbs - 31 kg N/A 15.75" x 8.13" 300 lbs – 136 kg N/A 4" diameter 12' – 366 cm 30" – 76 cm cross-lite: 40.8 lbs- 18.5 kg 40 x 21 cm 10 cm dia.

FISHING





ESCAPE 12 ANGLER

MAIN FEATURES

With four attachment points, mounted on independently adjustable straps, our comfortable sit-on-top high back and seat combo lets you customize your

position to perfection in just a minute, and stays put whatever the conditions.



FISHING

Designed for fishing-minded kayakers and equipped with features for serious anglers. Great combination of stability and performance with an excellent load capacity to keep you well provisioned and properly organized. Perfect boat for all fishing environments.



Made from glass-reinforced plastic, the pilot rudder is light and strong with a profiled blade. Of course we retained the low-windage openwork design,

the vibration-dampening rubberized V-block and the oval pulleys that made our Pilot rudder system well known for its smoothness of action.

ADJUSTABLE ROD HOLDER

This mounted holder rotates 360° and adjusts vertically for precise placement. Standard rod holder has a rear saddle that accepts all types of rod and reel combinations. A large, smooth swivel-

locking ring prevents rod loss, and the vertical swivel movement allows easy rod positioning.



Product

ESCAPE 12 ANGLER

EDGE 11 ANGLER

ENDURO 12 ANGLER

ESCAPE 12 ANGLER

the second

Features:

- > Sit-On-Top High back outfitting
- Adjustable sliding Footbraces
- > Pilot Rudder System
- > Anchor Trolley System
- > Front Hatch with Dual-Density Hatch cover
- Integrated console with a molded-in cup holder
- > 2 x 4" deck plate
- > 2 Paddle hook
- > 1 adjustable rod holder
- > 2 front and 2 rear Flushmount rod holder
- > Rear deck Shockcord storage
- > 2 rubber handles
- > Drainplug
- Scupper plugs



EDGE 11 ANGLER

Features:

24

....

Rotomolded Polyethylene Thermoformed Construction Technology

- > Contour Fit Outfitting
- Integrated thighbraces
- > Quick-lock adjustable Footbraces
- > Retractable skeg
- > Rear Bulkhead with Dual- Density Hatch Cover
- > Foredeck shockcord storage with paddle hook
- Safety straps
- > 2 Rubber handles
- > 2 Flushmount rod holders
- > 1 adjustable rod holder
- Security bar

> Drainplug

- > Gear net
- > Front floatation bag





ENDURO 12 ANGLER

Features:

- Contour Fit Outfitting
- Impulse thighbraces
- > Quick-lock adjustable Footbraces
- Retractable skeg
- Bulkhead-sealed front and rear compartments
- Foredeck shockcord storage with paddle hook
- > 2 Rubber handles
- > 2 Flushmount rod holders
- > 1 adjustable rod holder
- > Dual-density hatch covers
- Security bar
- > Gear net
- > Drainplug



olors

Length	Width	Depth	Weight	Cockpit Dims	Hatch	Deckplate	Max Displ.	Co
12' – 366 cm	30" – 76 cm	N/A	68.3 lbs - 31 kg	N/A	15.75" x 8.13" 40 x 21 cm	4" diameter 10 cm dia.	300 lbs – 136 kg	
11' – 335cm	27" – 69 cm	12.5" – 32 cm	55.1 lbs - 25 kg	36.5" x 19.5" 93 x 50 cm	15.75" x 8.13" 40 x 21 cm	N/A	275 lbs – 125 kg	
12' – 366 cm	28" – 71 cm	13" – 33 cm	58.9 lbs - 26.7 kg	38" x 20" 97 x 51 cm	15.75" x 8.13" 40 x 21 cm	N/A	350 lbs – 159 kg	





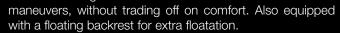
WHITEWATER -PLAYBOATING





MAIN FEATURES

The High-Performance Contour Fit maximizes your torso's range of motion to ease rolling and more advanced





that up to you!

The Suregrip is our most advanced thighbrace design. Its pronounced hook shape is combined to a rounded inner edge to facilitate entry and exit,

while providing an unequalled efficiency through its non-slip neoprene outer layer, covering the whole knee area.

Product

ASTRO 54

ASTRO 58

WHITEWATER -PLAYBOATING

The Astro series offers a crisp and dynamic freestyle playboating. With release edges all around the hull the perfect amount of rocker back and forth and just the buoyancy you > Suregrip thighbraces need to push it down enough, without > 2 Rubber grab loops staying down too long upon landing. The result? A bouncing machine that > Security bar will let you show it off without kicking > Drainplug you off the curb in the next turn. All , Powerseat compatible these features serve the purpose of putting you in the right place at the right moment. Whether you land frontwards or backwards... we'll leave

Length

6'2' - 188 cm

6'4" – 193 cm



ASTRO 54

Features:

> Unity seating system > Floating Backrest > 2 Rubber handles



ASTRO 58

Features:

- > Unity seating system
- > Floating Backrest
- > Suregrip thighbraces
- > 2 Rubber grab loops
- > 2 Rubber handles
- Security bar
- > Drainplug
- > Powerseat compatible







	Width	Weight	Cockpit Dims	Volume	Paddler Weight Range	Colors
1	25" – 63.5 cm	38.6 lbs - 17.5 kg	33" x 18" 84 x 46 cm	54 US gal 204 L	110 lbs - 180 lbs 50 kg - 82 kg	
n	25.7" – 65 cm	40.8 lbs - 18.5 kg	33" x 18.5" 84 x 47 cm	58 US gal 220 L	170 lbs - 230 lbs 77 kg - 104 kg	

WHITEWATER -RIVER RUNNING





THUNDER 65

MAIN FEATURES

The High-Performance Contour Fit maximizes your torso's range of motion to ease rolling and more advanced

maneuvers, without trading off on comfort. Also equipped with a floating backrest for extra floatation.





like a reversible switch.

The Suregrip is our most advanced thighbrace design. Its pronounced hook shape is combined to a rounded inner edge to facilitate entry and exit,

while providing an unequalled efficiency through its non-slip neoprene outer layer, covering the whole knee area.

RONT AND REAR

The front floatbag provides buoyancy in the event of a swim and also supports the footbrace from behind. The rear floatbag wraps around the rear pillar so it stays in place. Deflate it partially to put gear in the back of your kayak and then inflate it again to fill the voids so water has no place to go, securing your cargo at the same time.



Product



THUNDER 76

THUNDER 65

WHITEWATER -**RIVER RUNNING**

A current is energy: any source of energy is worthless until it's channeled, cleverly conducted towards an effect. That's exactly what the Thunder does. Point it upstream and its bevelled edges and flat, shallow hull will make any ferry effortless. Point it downstream and all that speed makes it punch through everything smoothly. Just

THUNDER 65

Features:

- Unity seating system
- > Floating Backrest
- > Suregrip thighbraces
- > Adjustable creek footbrace
- > Front and rear floatation bags
- > 4 tubular webbing grab loops
- > 2 Rubber handles
- Security bar
- > Drainplug
- > Powerseat compatible



THUNDER 76

Features:

- > Unity seating system
- > Floating Backrest
- Suregrip thighbraces
- › Adjustable creek footbrace
- > Front and rear floatation bags
- > 4 tubular webbing grab loops
- > 2 Rubber handles
- Security bar
- Drainplug
- > Powerseat compatible





Length	Width	Weight	Cockpit Dims	Volume	Paddler Weight Range	Colors
7'8" – 234 cm	25.5" – 65 cm	49.2 lbs - 22.3 kg	34" x 18.5" 86 x 47 cm	65 US gal 246 L	110 lbs - 180 lbs 50 kg - 82 kg	
8' – 244 cm	26" – 66 cm	51.4 lbs - 23.3 kg	34" x 20" 86 x 51 cm	76 US gal 288 L	170 lbs - 230 lbs 77 kg - 104 kg	

WHITEWATER -CREEKING






MAGNUM 72

MAIN FEATURES

The High-Performance Contour Fit maximizes your torso's range of motion to ease rolling and more advanced







The Suregrip is our most advanced thighbrace design. Its pronounced hook shape is combined to a rounded inner edge to facilitate entry and exit,

while providing an unequalled efficiency through its non-slip neoprene outer layer, covering the whole knee area.

RONT AND REAR

The front floatbag provides buoyancy in the event of a swim and also supports the footbrace from behind. The rear floatbag wraps around the rear pillar so it stays in place. Deflate it partially to put gear in the back of your kayak and then inflate it again to fill the voids so water has no place to go, securing your cargo at the same time.



MAGNUM 80

MAGNUM 72

Product



unknown, science has been well taken care of.

WHITEWATER -

Creeking is one of those things where science and unknown can't be separated completely. At least it seems this way. But let me pull the strict science out of the pile: the Magnum. This thing sums up all the knowledge the Riot paddlers have acquired about creeking since day one. The right length and shape to punch well through features without losing too much momentum and end up going vertical. How to make it buoyant yet maneuverable... Now walk confidently towards the

MAGNUM 72

Features:

- > Unity seating system
- > Floating Backrest
- Suregrip thighbraces
- > Adjustable creek footbrace
- > Front and rear floatation bags
- > 4 tubular webbing grab loops
- > 2 Rubber handles
- Security bar
- > Drainplug
- > Powerseat compatible





MAGNUM 80

- Unity seating system
- > Floating Backrest
- Suregrip thighbraces
- › Adjustable creek footbrace
- Front and rear floatation bags
- > 4 tubular webbing grab loops
- > 2 Rubber handles
- Security bar
- Drainplug
- > Powerseat compatible



Length	Width	Weight	Cockpit Dims	Volume	Paddler Weight Range	Colors
7'11" – 241 cm	26" – 66 cm	49.4 lbs - 22.4 kg	34" x 18.5" 86 x 47 cm	72 US gal 273 L	110 lbs - 180 lbs 50 kg - 82 kg	
8'4" – 254 cm	26.5" – 67 cm	51.6 lbs - 23.4 kg	34" x 20" 86 x 51 cm	80 US gal 303 L	170 lbs - 230 lbs 77 kg - 104 kg	

WHITEWATER -SURFING

Now a classic, the Boogie is undoubtedly the boat of choice on rocky shores and for any surf kayaker seeking an affordable, highperformance and care-free surfing machine. Its squashtail template with super-sharp rails on the back and long, roomy front and provides tremendous speed, tons of carving power, and allows paddlers of all sizes to feel the love.

BOOGIE 50

Features:

Surfing powerseat

> Easy-to-shape foam footblocks

> Padded kneepockets

> 2 rubber grab loops

> Drainplug

MAIN FEATURES

This surfing powerseat provide a wide range of motion makes it an ideal choice for high-level surfing.





FLUSHMOUNT ROD HOLDER KIT



ADJUSTABLE **ROD HOLDER KIT**





•

HOL

				Rotomolded Polyethylene Construction			
Product	Length	Width	Weight	Cockpit Dims	Volume	Paddler Weight Range	Colors
BOOGIE 50	7'9" – 236 cm	24.7" – 63 cm	36.4 lbs – 16.5 kg	32" x 17" 81 x 43 cm	50 US gal 189 L	120 lbs - 200 lbs 54 kg - 91 kg	

RIOT PARTS & ACCESSORIES





UNIVERSAL RUDDER





SIT-ON-TOP SEAT



10" DECKPLATE HATCH KIT



SCUPPER PLUG



POWER SEAT (WHITEWATER)



CUSTOM FIT SEATING SYSTEM



CLOTHING / FLOATATION VESTS / **CANOE ACCESSORIES / TOURING AND** SEA KAYAK ACCESSORIES / SAFETY GEAR / CAMPING / STORAGE AND TRANSPORTATION / HARDWARE AND MAINTENANCE PRODUCTS

WWW.BELUGAWORLD.COM







3600 1ere rue, Suite 20 St-Hubert, QC, J3Y 8Y5, Canada Phone 450-812-3613 | Fax 450-766-1747 Email sales@riotkayaks.com

riotkayaks.com



www.facebook.com/riotkayaks

www.riotkayaks.tv

RIOT PRODUCTS ARE AVAILABLE THROUGH AUTHORIZED DISTRIBUTORS AND DEALERS WORLD WIDE.



5 YEARS LIMITED WARRANTY

Please read the warranty card for details